

State benchmarks • Physician performance • Payer segmentation • Drills to case list

Indiana ChimeMaps

An innovative geo-solution that uses advanced mapping techniques to provide actionable insights based on hospital, health, and population data.



Service Line Analysis

Hospitals are strategically planning service line expansions by using *Indiana ChimeMaps* to identify the people who need their services and pinpointing where they live.

Market Assessment

Hospitals are gaining critical insight into how they perform in their markets in key service areas, how they compare to others, and how their markets are changing — helping them achieve future success.

Community Health Needs Analysis

Indiana ChimeMaps provides near real-time, relevant data that illustrates the true burden of health issues to communities and provides statewide comparisons.

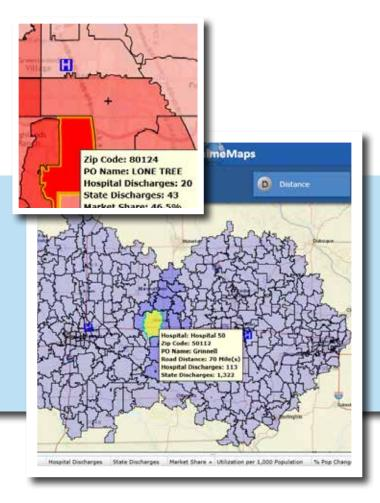
Health Intervention Planning

Hospitals are identifying high-frequency users by medical condition. They are targeting health outreach and interventions, resulting in reduced readmissions and measurable, improved community health.






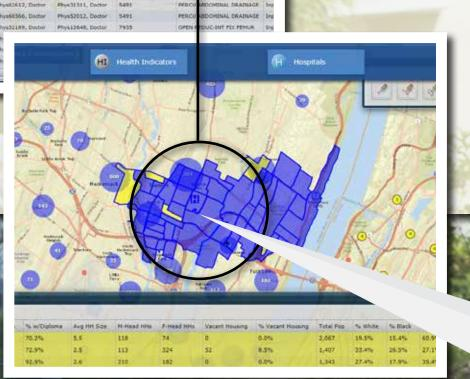
- Evaluate hospital service line market shares by zip code.
- Compare hospital market shares against other hospitals and health systems, while layering the results with demographic and socioeconomic measures.
- Compare hospital market shares by zip code with area-based measures such as population projections.
- Assess market performance, anticipate emerging trends, and plan for increases or decreases in utilization within certain geographies.



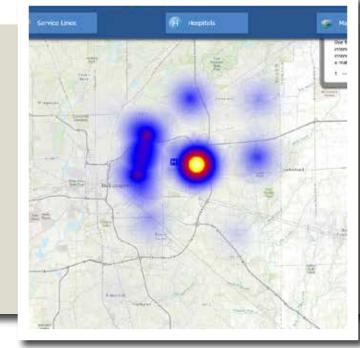




- Conduct community health needs assessments (CHNAs) in near real-time.
- Select patient encounters for specific health disparity indicators, identify high-frequency users by patient setting, and extract demographic and socioeconomic measures in targeting areas of need.
- Receive near real-time data that illustrate the true burden of health issues in the community.
- See data including statewide comparisons in an easy-to-understand format.
- Enable staff to develop prevention activities and education outreach for specific areas as part of the community health implementation plan.



HOSPITALS can select specific neighborhoods and clinical conditions - including 70 health indicators - to achieve greater insight into factors impacting community health and driving utilization, as well as to evaluate for community analysis activities. New clinical conditions include those related to mental health, substance abuse, oral health, prenatal and perinatal conditions, as well as AHRQ-defined prevention quality indicators.



6



Payor: MEDICAID DICARE Encounters: 4,754 HER % of Total: 30.38 % EVATE

\$67,614.38 \$203,817.68 \$109,412.41 \$81,658.32

Leading Diagnose

Fort Lupton
Legend
Nethod: Oreak Coasti
Start Color (Nis): End Color (Nis)

INDIANA CHIMEMAPS now includes detailed patient information such as demographic characteristics, attending and operating physicians, and insurance coverage, allowing hospitals to gain key insights into patient encounters such as frequency of visits by patient, payer segmentation, and physician association to patients.

Drill down to case list.

For more information or to schedule a demonstration, please contact:

Elaine Pittman
Data Services Coordinator
Phone: 317-423-7735

Email: dataservices@IHAconnect.org

A Indiana Hospital Association/Connecticut Hospital Association Collaboration



